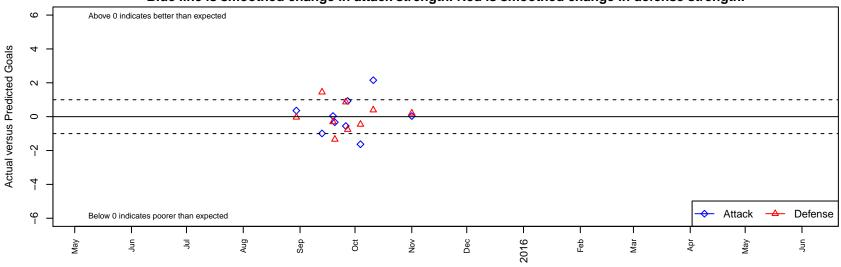
San Francisco Mission Green B99

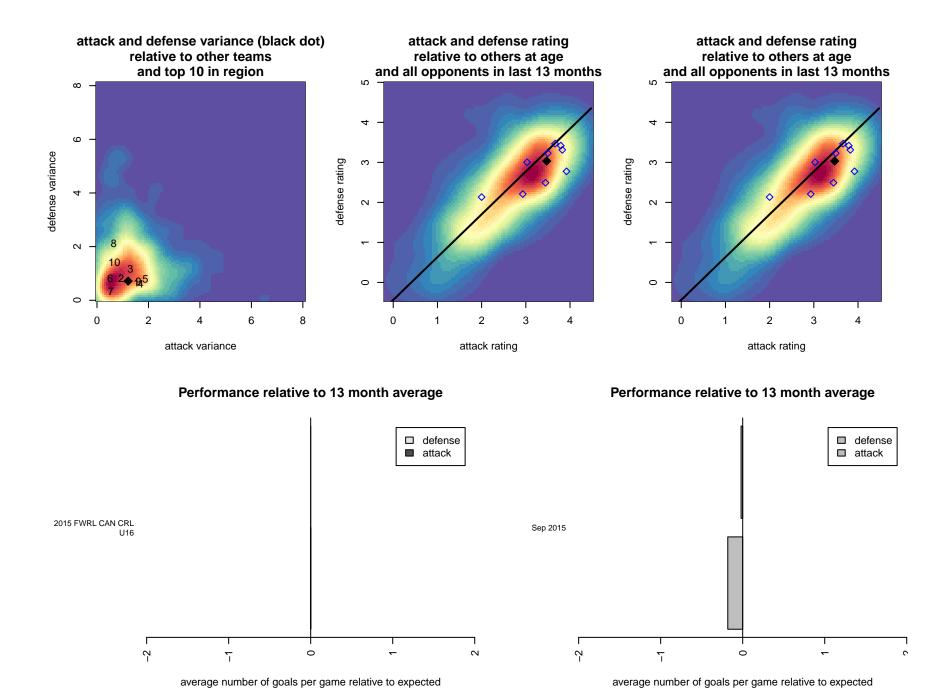
, CAN B99 total strength=1738 attack=32.21 defense=20.75 alt names used: Venues played:
MISSION YOUTH SOCCER MISSION GREEN 2015 FWRL CAN CRL U16

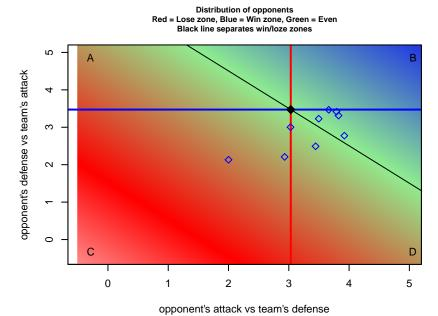
San Francisco Mission Green B99

Dots are actual minus expected GF (blue circles) and GA (red triangles).

Blue line is smoothed change in attack strength. Red is smoothed change in defense strength.







olot. A=Neither has attack advantage, B=Opponent has both attack and defense advantage, C=Opponent has both attack and defense disadvantage, D=Both have

date	home		away		venue	pred.home	pred.away
2015–11–01	San Francisco Mission Green B99	1	San Jose Earthquakes PDA 2000B	2	2015 FWRL CAN CRL U16	0.97	2.20
2015–10–11	Alliance FC 00 Diablos B99	0	San Francisco Mission Green B99	6	2015 FWRL CAN CRL U16	0.39	3.85
2015-10-04	San Francisco Mission Green B99	1	Juventus SC Bianco B99	2	2015 FWRL CAN CRL U16	2.63	1.54
2015-09-27	Santa Clara Sporting Green B99	3	San Francisco Mission Green B99	2	2015 FWRL CAN CRL U16	2.24	1.07
2015-09-26	San Francisco United B99	0	San Francisco Mission Green B99	3	2015 FWRL CAN CRL U16	0.86	3.55
2015-09-20	San Francisco Mission Green B99	1	Santa Clara Sporting White B99	3	2015 FWRL CAN CRL U16	1.33	1.66
2015-09-19	San Francisco Mission Green B99	1	El Camino Real Salinas Pumas B99	2	2015 FWRL CAN CRL U16	0.96	1.69
2015-09-13	Alum Rock PAC Arsenal B99	1	San Francisco Mission Green B99	1	2015 FWRL CAN CRL U16	2.45	1.99
2015-08-30	San Francisco Mission Green B99	2	San Jose Earthquakes Gold B99	1	2015 FWRL CAN CRL U16	1.64	0.96